Allianz Thematica - AT - USD

Fund for international stocks focusing on theme and stock selection

Investors should note that, relative to the expectations of the Autorité des Marchés Financiers, this fund presents disproportionate communication on the consideration of non-financial criteria in its management.

Annual Performance (%)¹

12/08/2016 - 11/30/2017

11/30/2017 - 11/30/2018

11/30/2018 - 11/30/2019

11/30/2019 - 11/30/2020

11/30/2020 - 11/30/2021

11/30/2021 - 11/30/2022

11/30/2022 - 11/30/2023

11/30/2023 - 11/30/2024

Investment Objective

The fund invests primarily in global equity markets striving to build a diversified portfolio with a focus on theme, sector and stock selection. The exposure to the Emerging Markets is restricted to 50 % while convertible bonds may not exceed 15 % of the fund's assets. Its investment objective is to attain capital growth over the long term. Sustainability aspects are taken into account by the fund management. For more information on the investment strategy, the permissible asset classes and the sustainability approach, please refer to the sales prospectus.



Fund Manager

Fund

26.64

5 32

12.72

37.79

14.50

-18.80

5.37

13.04

Benchmark

2176

-0.98

13.68

15.01

19.27

-11.62

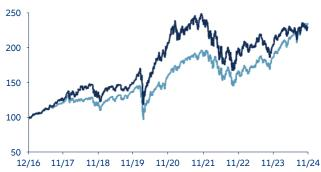
12.01

26.12

Andreas Fruschki (since 12/08/2016)

Performance





Fund (base value = 100) Benchmark (base value = 100)

Performance History (%)¹

	YTD	1M	3M	6M	1Y	3Y	3Y p.a.	5Y	5Y p.a.	S. Inc.	S. Inc. p.a.	2019	2020	2021	2022	2023
Fund	5.21	0.47	0.22	2.24	13.04	-3.27	-1.10	52.61	8.82	129.41	10.97	24.18	41.21	10.16	-21.12	15.23
Benchmark	20.34	3.74	3.77	10.53	26.12	24.85	7.68	71.26	11.36	134.73	11.29	26.60	16.25	18.54	-18.36	22.20

Past performance does not predict future returns.

Key Information

ISIN / German security no.	LU1917777945 / A2P AVH
Bloomberg Ticker / Reuters Ticker	ALZTHAT LX / ALLIANZGI01
Benchmark	MSCI AC World (ACWI) Total Return Net (in USD)
EU SFDR Category ²	Article 8
Management company	Allianz Global Investors GmbH, Luxembourg
Investment manager	Allianz Global Investors GmbH
Custodian bank	State Street Bank International GmbH - Luxembourg branch
Launch date	01/25/2019
Net assets	3,866.60 mn. EUR
Share class volume	260.43 mn. USD
Financial year end	9/30/
Registered for sale in	AT, BE, BG, BN, BW, CH, CY, CZ, DE, ES, FI, FR, GB, GR, HK, HR, HU, IT, KR, LU, MO, NL, SE, SG, SK, TW
Number of Holdings	153

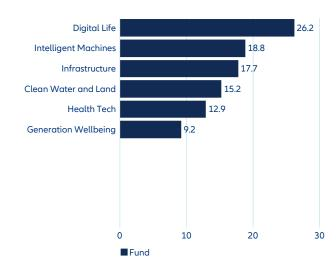
Risk/ Return Ratios¹

	3 Years	5 Years
Alpha (%)	-8.78	-2.54
Beta	1.02	0.93
Coefficient of correlation	0.92	0.90
Information ratio	-1.28	-0.32
Sharpe ratio ³	-0.30	0.34
Treynor ratio	-5.19	6.59
Tracking error (%)	6.84	7.96
Volatility (%) ⁴	17.93	17.96
Active share (%) ⁵	76.63	
Dividend yield (%) ⁶	1.23	

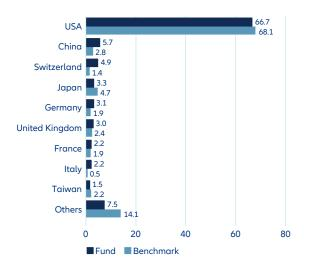
Allianz Thematica - AT - USD

Portfolio Structure⁷

Theme allocation (%)



Country/Location Breakdown (%)



Fee Structure

Front-end load (%) ⁹	5.00
All-in fee in % p.a. ⁹	currently 1.90 (max. 2.05)
TER (%) 10	1.95

Top 10 Holdings (%) ⁸

Total	10.17
INTERCONTINENTALEXCHANGE GRO US45865V1008	0.96
VISA INC-CLASS A SHARES	0.97
NEXTERA ENERGY INC	0.97
ABB LTD-REG	0.98
PENTAIR PLC	0.99
ARISTA NETWORKS INC	1.02
AMERICAN EXPRESS CO	1.02
WASTE MANAGEMENT INC	1.07
JPMORGAN CHASE & CO	1.08
MOTOROLA SOLUTIONS INC	1.11

Opportunities

- + High return potential of stocks in the long run
- + Particular potential of investments in thematic and sector ideas
- Currency gains against investor currency possible
- Sustainability aspects are taken into account by the fund management. For more information on the sustainability approach, please refer to the sales prospectus.
- + Broad diversification across numerous securities
- Possible extra returns through single security analysis and active management

Risks

- High volatility of stocks, losses possible. The volatility of fund unit prices may be strongly increased.
- Underperformance of investments in thematic and sector ideas possible
- Currency losses against investor currency possible
- Sustainability approach narrows the investment universe
- Limited participation in the yield potential of single securities
- Success of single security analysis and active management not guaranteed

FOR FUND DISTRIBUTORS AND PROFESSIONAL INVESTORS ONLY

- 1) Calculated at the net asset value, excl. front-end load, distributions reinvested. Calculation according to method as defined by BVI, the German Fund Companies Association. Any front-end loads reduce the capital employed and the performance. All performance data since 08/12/2016 of Allianz Thematica - AT - USD prior to the launch date, 25/01/2019 refer to another share class of the same investment fund. This does not imply that Allianz Thematica - AT - USD will experience a similar performance in the future. All share classes/investment funds mentioned above are based on the same investment objectives and strategies as well as risk profiles and fee structures. Past performance does not predict future returns
- This fund has been classified as an Article 8 under SFDR: EU Sustainable Finance Disclosure Regulation. Information accurate at time of publishing. Investors should take into account all the characteristics and/ or objectives of the fund as described in its prospectus and Key Investor Document (regulatory.allianzgi.com). 2)
- The Sharpe ratio states the relationship between the return generated by the fund and the investment risk. The fund's excess return versus the risk-free market rate is 3) compared to volatility. Negative values are not meaningful.
- 4) Volatility measures the fluctuation range of the fund's performance over a specified period of time.
- Measure of the proportion of fund assets that is invested differently from the benchmark. 5)
- The dividend yield corresponds to the expected dividend divided by the current price of the share, expressed as a percentage. (eDiv/share price) where: eDiv = product of the last dividend payment and the number of expected dividend payments per year (e.g. the expected dividend for a share with quarterly dividend payment corresponds to the dividend for the last quarter times four). The dividend yield depends both on the amount of the dividend and the current price of the share. Both these key variables may be subject to constant change. The dividend yield is only a snapshot based on the current amount of the dividend and the current share price; **as** 6) a result, it is not suitable as an indicator of the future performance of an equity fund.
- This is for guidance only and not indicative of future allocation.
- 8) Securities mentioned in this document are for illustrative purposes only and do not constitute a recommendation or solicitation to buy or sell any particular security. These securities will not necessarily be comprised in the portfolio by the time this document is disclosed or at any other subsequent date.
- If the acquisition of Fund units is subject to a sales charge, up to 100% of such sales charge may be collected by the distributor; the exact amount shall be mentioned by the distributor as part of the investment advisory process. This also applies to any payment by the Management Company of an ongoing distribution fee from the all-in fee to the distributor. The all-in fee includes the expenses previously called management, administration and distribution fees. 9)
- 10) TER generally: Total cost (except transaction costs) charged to the fund during the last financial year. TER for funds-of-funds: The costs incurred by the fund itself (except transaction costs). Since the fund held other investment units ("target funds") in the reporting period, further costs, charges and fees may have been incurred at the level of the target fund.

Disclaimer

Investing involves risk. The value of an investment and the income from it may fall as well as rise and investors might not get back the full amount invested. Allianz Thematica is a sub-fund of Allianz Global Investors Fund SICAV, an open-ended investment company with variable share capital organised under the laws of Luxembourg. The value of the units/shares which belong to the Unit/Share Classes of the Sub-Fund that are denominated in the base currency may be subject to a strongly increased volatility. The volatility of other Unit/Share Classes may be different. Past performance does not predict future returns. If the currency in which the past performance is displayed differs from the currency of the country in which the investor resides, then the investor should be aware that due to the exchange rate fluctuations the performance shown may be higher or lower if converted into the investor's local currency. This is for information only and not to be construed as a solicitation or an invitation to make an offer, to conclude a contract, or to buy or sell any securities. The products or securities described herein may not be available for sale in all jurisdictions or to certain categories of investors. This is for distribution only as permitted by applicable law and in particular not available to residents and/or nationals of the USA. The investment opportunities described herein do not take into account the specific investment objectives, financial situation, knowledge, experience or specific needs of any particular person and are not auguranteed. The Management Company may decide to terminate the arrangements made for the marketing of its collective investment undertakinas in accordance with described herein do not take into account the specific investment objectives, financial situation, knowledge, experience or specific needs of any particular person and are no guaranteed. The Management Company may decide to terminate the arrangements made for the marketing of its collective investment undertakings in accordance with applicable de-notification regulation. The views and opinions expressed herein, which are subject to change without notice, are those of the issuer companies at the time of publication. The data used is derived from various sources, and assumed to be correct and reliable at the time of publication. The conditions of any underlying offer or contract that may have been, or will be, made or concluded, shall prevail. For a free copy of the sales prospectus, incorporation documents, daily fund prices, key investor information, latest annual and semi-annual financial reports, contact the management company Allianz Global Investors GmbH in the fund's country of domicile, Luxembourg, or the issuer at the address indicated below or regulatory. Autory. Automation agent because the which are subject resolve biological contact the facility and information agent Erste Bank der öctarracibic chan Sparkarsen AG. Am Belvedera 1. At 1100 Widen Places read these decuments, which are solay bioling carding investing investing and incortant on gene to a service the solay of the sales prospectus. Luxembourg, or the issuer at the datafets indicated below or regulatory, allianzgi.com. Austrian investors may also contact the facility and information agent Erste Bank der österreichischen Sparkassen AG, Am Belvedere 1, AT-1100 Wien. Please read these documents, which are solely binding, carefully before investing. This is a marketing communication issued by Allianz Global Investors GmbH, www.allianzgi.com, an investment company with limited liability, incorporated in Germany, with its registered office at Bockenheimer Landstrasse 42-44, 60323 Frankfurt/M, registered with the local court Frankfurt/M under HRB 9340, authorised by Bundesanstalt für Finanzdienstleistungsaufsicht (www.bafin.de). Allianz Global Investors GmbH has established branches in France, Italy, Spain, Luxembourg, Sweden, Belgium and the Netherlands. Contact details and information on the local regulation are available here (www.allianzgi.com/Info). The Summary of Investor Rights is available in English, French, German, Italian and Spanish at https://regulatory.allianzgi.com/en/investors-rights. The duplication, publication, or transmission of the contents, irrespective of the form is not parmitted avcent for the care of explicit perpresents by Allianz Global Investors register for GmbH. form, is not permitted; except for the case of explicit permission by Allianz Global Investors GmbH.