

Allianz Food Security - CT - EUR

Fund for international equities from the "food security" theme

Investors should note that, relative to the expectations of the Autorité des Marchés Financiers, this fund presents disproportionate communication on the consideration of non-financial criteria in its management.

Investment Objective

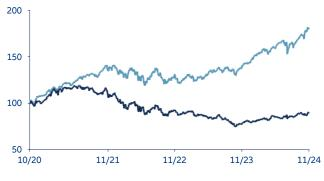
The fund follows a strategy which is aligned with the Sustainable Development Goals ("SDGs") of the United Nations. As such, fund management focuses on companies providing solutions that create positive environmental and social outcomes via their contribution to one or more of the SDGs with simultaneous application of certain minimum exclusion criteria for direct investments. In addition, it is analysed that the companies do not significantly harm the sustainable investment objectives. The fund invests a minimum of 90% of its assets in the shares of international companies which offer products or solutions that actively contribute to positive environmental and social outcomes along the entire food supply chain across production, transportation, quality and safety of food. Up to 50% of the fund's assets may be invested in the emerging markets. The fund's investment objective is to attain long-term capital growth.



Fund Manager Robbie Miles (since 07/25/2022)

Performance

Since Inception 1



■ Fund (base value = 100) ■ Benchmark (base value = 100)

Annual Performance (%) 1

	Fund	Benchmark
10/06/2020 - 11/30/2020	2.09	7.15
11/30/2020 - 11/30/2021	5.98	26.75
11/30/2021 - 11/30/2022	-15.21	-3.38
11/30/2022 - 11/30/2023	-15.83	5.70
11/30/2023 - 11/30/2024	16.46	30.28

Performance History (%) 1

	YTD	1M	3M	6M	1Y	3Y	3Y p.a.	S. Inc.	S. Inc. p.a.	2020	2021	2022	2023
Fund	10.26	3.43	4.46	5.76	16.46	-16.89	-5.98	-10.08	-2.53	3.55	6.06	-20.11	-7.05
Benchmark	25.86	6.63	8.75	13.60	30.28	33.05	9.99	80.71	15.32	9.62	27.54	-13.01	18.06

Past performance does not predict future returns.

Key Information

ISIN / German security no. Bloomberg Ticker / Reuters Ticker Benchmark Benchmark EU SFDR Category ² Management company Investment manager Allianz Global Investors UK Ltd Custodian bank State Street Bank International GmbH - Luxembourg browned bases Launch date Net assets 53.53 mn. EUR Share class volume Luze M22 A86 MSCI AC World (ACWI) Total Return Net (in EUR) Altianz Global Investors GmbH, Luxembourg Allianz Global Investors UK Ltd Custodian bank State Street Bank International GmbH - Luxembourg browned Altianz Global Investors UK Ltd Custodian bank State Street Bank International GmbH - Luxembourg browned August Augu
Benchmark MSCI AC World (ACWI) Total Return Net (in EUR) EU SFDR Category ² Article 8 Management company Allianz Global Investors GmbH, Luxembourg Investment manager Allianz Global Investors UK Ltd Custodian bank State Street Bank International GmbH - Luxembourg brown bank Launch date 10/06/2020 Net assets 53.53 mn. EUR
EU SFDR Category 2 Article 8 Management company Allianz Global Investors GmbH, Luxembourg Investment manager Allianz Global Investors UK Ltd Custodian bank State Street Bank International GmbH - Luxembourg brown and the State Street Bank International GmbH - Luxembourg brown assets Net assets 53.53 mn. EUR
Management company Allianz Global Investors GmbH, Luxembourg Investment manager Allianz Global Investors UK Ltd Custodian bank State Street Bank International GmbH - Luxembourg bro Launch date 10/06/2020 Net assets 53.53 mn. EUR
Investment manager Allianz Global Investors UK Ltd Custodian bank State Street Bank International GmbH - Luxembourg bro Launch date 10/06/2020 Net assets 53.53 mn. EUR
Custodian bank State Street Bank International GmbH - Luxembourg broken Launch date 10/06/2020 Net assets 53.53 mn. EUR
Launch date 10/06/2020 Net assets 53.53 mn. EUR
Net assets 53.53 mn. EUR
33.00 20.1
Share class volume 4.24 mn. EUR
Financial year end 9/30/
Registered for sale in AT, CH, DE, DK, FI, FR, GB, GR, HK, HU, IE, IT, LU, MO, NL, SG, SK
Number of Holdings 62

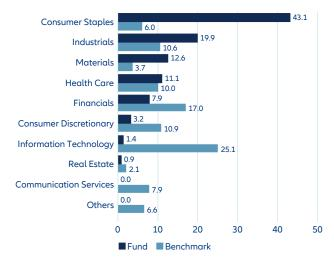
Risk/ Return Ratios

	3 Years
Alpha (%)	-15.97
Beta	0.85
Coefficient of correlation	0.81
Information ratio	-1.92
Sharpe ratio ³	-0.61
Treynor ratio	-9.89
Tracking error (%)	8.31
Volatility (%) ⁴	13.77

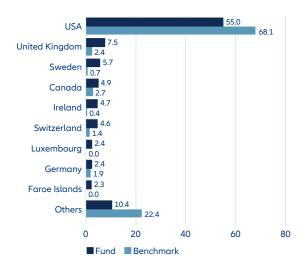
Allianz Food Security - CT - EUR 11/30/2024

Portfolio Structure ⁵

Sector Breakdown (%)



Country/Location Breakdown (%)



Fee Structure

Front-end load (%) ⁷	0.00
All-in fee in % p.a. ⁷	currently 2.65 (max. 3.10)
TER (%) 8	2.70

Top 10 Holdings (%) 6

Total	28.57
BAKKAFROST P/F	2.24
BIOGAIA AB-B SHS	2.35
EUROFINS SCIENTIFIC	2.39
BLOCK INC	2.41
BELLRING BRANDS INC	2.46
SIMPLY GOOD FOODS CO/THE	2.52
SYSCO CORP	2.58
DEERE & CO	3.46
KERRY GROUP PLC-A	3.63
GFL ENVIRONMENTAL INC-SUB VT	4.53

Allianz Food Security - CT - EUR 11/30/2024

Opportunities

- + High return potential of stocks in the long run
- + Investments specifically in companies focusing on food security
- + Broad diversification across numerous securities
- Possible extra returns through single security analysis and active management
- + Currency gains against investor currency possible in unhedged unit classes

Risks

- High volatility of stocks, losses possible. The volatility of fund unit prices may be strongly increased.
- Underperformance of the investment theme possible
- Limited participation in the yield potential of single securities
- Success of single security analysis and active management not guaranteed
- Currency losses against investor currency possible in unhedged unit classes

FOR FUND DISTRIBUTORS AND PROFESSIONAL INVESTORS ONLY

- 1) Calculated at the net asset value, excl. front-end load, distributions reinvested. Calculation according to method as defined by BVI, the German Fund Companies Association. Any front-end loads reduce the capital employed and the performance.
- 2) This fund has been classified as an Article 8 under SFDR: EU Sustainable Finance Disclosure Regulation. Information accurate at time of publishing. Investors should take into account all the characteristics and/ or objectives of the fund as described in its prospectus and Key Investor Document (regulatory.allianzgi.com).
- 3) The Sharpe ratio states the relationship between the return generated by the fund and the investment risk. The fund's excess return versus the risk-free market rate is compared to volatility. Negative values are not meaningful.
- 4) Volatility measures the fluctuation range of the fund's performance over a specified period of time.
- ${\bf 5}$) This is for guidance only and not indicative of future allocation.
- 6) Securities mentioned in this document are for illustrative purposes only and do not constitute a recommendation or solicitation to buy or sell any particular security. These securities will not necessarily be comprised in the portfolio by the time this document is disclosed or at any other subsequent date.
- 7) If the acquisition of Fund units is subject to a sales charge, up to 100% of such sales charge may be collected by the distributor; the exact amount shall be mentioned by the distributor as part of the investment advisory process. This also applies to any payment by the Management Company of an ongoing distribution fee from the all-in fee to the distributor. The all-in fee includes the expenses previously called management, administration and distribution fees.
- 8) TER generally: Total cost (except transaction costs) charged to the fund during the last financial year. TER for funds-of-funds: The costs incurred by the fund itself (except transaction costs). Since the fund held other investment units ("target funds") in the reporting period, further costs, charges and fees may have been incurred at the level of the target fund.

Disclaime

Investing involves risk. The value of an investment and the income from it may fall as well as rise and investors might not get back the full amount invested. Allianz Food Security is a sub-fund of Allianz Global Investors Fund SICAV, an open-ended investment company with variable share capital organised under the laws of Luxembourg. The value of the units/shares which belong to the Unit/Share Classes of the Sub-Fund that are not denominated in the base currency may be subject to an increased valatility. The volatility of other Unit/Share Classes may be different and possibly higher. Past performance does not predict future returns. If the currency in which the past performance is displayed differs from the currency of the country in which the investor resides, then the investor should be aware that due to the exchange rate fluctuations the performance shown may be higher or lower if converted into the investor's local currency. This is for information only and not to be construed as a solicitation or an invitation to make an offer, to conclude a contract, or to buy or sell any securities. The products or securities described herein may not be available for sale in all jurisdictions or to certain categories of investors. This is for distribution only as permitted by applicable law and in particular not available to residents and/or nationals of the USA. The investment opportunities described herein do not take into account the specific investment objectives, financial situation, knowledge, experience or specific needs of any particular person and are not guaranteed. The Management Company may decide to terminate the arrangements made for the marketing of its collective investment undertakings in accordance with applicable de-notification regulation. The views and opinions expressed herein, which are subject to change without notice, are those of the issuer companies at the time of publication. The data used is derived from various sources, and assumed to be correct and reliable at the time of publication. The c